
# Workman® Fall Protection Products





#### **Workman® Full-Body Harnesses**



Quality, comfort, and value come together in the Workman line of products. Workman Full Body and Construction Harnesses feature lightweight components and durable webbing.

#### Features and Benefits

- Optimum quality at an economical price
- Yellow polyester webbing for increased visibility
- Color-contrasting thigh and torso straps simplify donning
- Choice of Qwik-Fit or tongue-buckle leg straps for easy adjustment
- Web retainer collars keep excess webbing neat
- Includes two lanyard keepers for added safety when lanyard leg is not in use
- All Workman Harnesses include a load indicator to alert users when the harness has been involved in a fall event

#### **Harness Accessories**

MSA Harness Accessories maximize user comfort and allow customization of harnesses.







# Workman Harness Ordering Information

			D-Ring Co	onfiguration			Si	ze		Leg Buck	Іе Туре	Stand	lards
	PART NO.	Back	Back, Chest	Back, Chest, Hips	Back, Hips	XSM	STD	XLG	SXL	Tongue Buckle	Qwik-Fit	OSHA/ ANSI/CSA	ANSI/ OSHA
	10072478	Duck	back, chest	Chest, mps	buck, mps	, , , , , ,	310	, ALG	JAL	Torigue Buckie	QWIRTH	7111317 C371	031111
•	10072479												
	10072480												
	10072481												
2	10072482								_				
0	10072483												
	10072484												
2	10072485												
2	10072486												
	10072487												
	10072488												
0	10072489												
2	10072490												
0	10072491												
0	10072492												
2	10072493												
	10108743												
	10108744												
	10108745												
	10108767												
2	10108768												
	10108769												
	10108770												
2	10108772												
	10125152												
	10125153												

# Workman Construction Harness Ordering Information

		Size			Pad	ding		Standards		
	PART NO.	XSM	STD	XLG	SXL	None	Shoulder	D-Ring Extension	OSHA/ ANSI/CSA	ANSI/ OSHA
2	10072494									
	10072495									
	10072496									
2	10072497									
	10077490									
	10077571									
	10077572									
	10077573									
	10122507									
	10122707									
	10122745									
	10122746									

### Workman® Energy-Absorbing Lanyards



When a fall hazard is present, use a lightweight, low-profile Workman Energy-Absorbing Lanyard. The energy absorber not only limits force on the body in a fall, but also on the anchor location. The shock absorber includes a clear, durable protective cover over the labels to increase service life and enable easy inspection.

- Tear-tape design keeps average fall arrest forces below 900 lbs.
- Choice of single- or twin-leg configurations
- Choice of adjustable or tie-back configurations



## Workman Energy-Absorbing Lanyards Ordering Information

		Harness	Anchorage		Туре			Standards	
	PART NO.	Connection	Connection	Single-Leg	Twin-Leg	Tie-Back	ANSI 359.13	CSA Z259.11	OSHA
	10129118	LC	LC						•
	10129119	LC	(2) LC						
	10129120	LC	LC						
	10129151	LC	(2) GL3100						
	10129152	LC	(2) LC						
	10129153	LC	GL3100						
	10113157	36C	36C						
	10113158	36C	36C						
	10113159	36C	(2) 36C						
	10113162	36C	(2) 36C						
	10113163	36C	(2) 36CL						
	10113164	36C	36CL						
	10072472	36C	36C						
	10072473	36C	(2) 36C						
•	10072474	36C	36C						
	10072475	36C	(2) 36CL						
	10073708	36C	(2) 36C						
	10076124	36C	36CL					•	

#### **Workman Rebar Assembly**

Designed for work positioning applications such as tying rebar or constructing concrete forms. Meets applicable OSHA regulations and is CSA Z259.11-05 certified.





#### **Workman Restraint Lanyard**

Restraint lanyards are primarily used for travel restriction (to restrain a worker from reaching a fall hazard) and work positioning (stabilizing a worker at an elevated location) applications. Workman Restraint Lanyards meet applicable OSHA regulations and are CSA Z259.11-05 certified.



#### Workman FP Stryder Anchorage Connector









2 models available to fit most beam sizes!

- Standard version fits beam flange widths from 4" to 13.5"
- XL version fits beam flange widths from 14" to 23.5"

#### Features

- Low-friction wear pads with Teflon® eliminate metal-to-metal contact and allow the FP Stryder Anchorage Connector to glide effortlessly along the beam flange
- Integral load indicator alerts user if the unit has been exposed to a fall
- Versatile design allows for mounting overhead or at worker's feet
- Vernier adjustability enables a secure fit and 1/4" adjustment intervals
- Easy to use lever-locking adjustment No pins to lose!

ORDERING INFORMATION					
P/N	Description				
10144431 FP Stryder Anchorage Connector, Standard version, fits beam flange widths from 4" - 13.5"					
10144432	FP Stryder XL Anchorage Connector, XL version, fits beam flange widths from 14" - 23.5"				

PRODUCT SPECIFICATION			
MAXIMUM WORKING LOAD	400 lbs	CERTIFICATION	This product meets or exceeds the following standards:
MINIMUM BREAKING STRENGTH	5,000 lbs		OSHA
WEIGHT	5.3 lbs		ANSI: Z359.1

#### **Workman Personal Fall Limiters (PFL)**



The Workman Personal Fall Limiter (PFL) and the Workman Twin-Leg Personal Fall Limiter are two of the most versatile fall protection devices available on the market today. The Workman PFL has a fast-acting brake mechanism and the Workman Twin-Leg PFL offers a great alternative to twin-leg energy-absorbing lanyards.

- Rugged, impact-absorbing protective bumpers for added durability
- 400-lb. working capacity eliminates the need to custom order a product for a worker exceeding 310 lbs
- ATO ordering flexibility allows you to order the exact and only options you want

#### Workman Web PFL Ordering Information

WORKMAN PFL-	WORKMAN PFL— WEB VERSION					
					Standards	
PART NO.	Description	PFL Connection	Lifeline Connection	CSA Z259.2.2	ANSI Z359.14-2012	OSHA
10093348	Workman PFL, 12' line length	None	LI snaphook			
10093349	Workman PFL, 12' line length	None	LC snaphook			
10093350	Workman PFL, 12' line length	1" steel carabiner	LC snaphook			
2 10093352	Workman PFL, 12' line length	Back D connector	LC snaphook			
10093353	Workman PFL, 12' line length	1" steel carabiner	36C snaphook			
10093354	Workman PFL, 12' line length	None	36C snaphook			
10093351	Workman PFL, 11'line length	Back D connector	AL64 snaphook			
10093355	Workman PFL, 10' line length	None	AL36C snaphook			•
2 10093356	Workman PFL, 10' line length	None	36C snaphook			
2 10093357	Workman PFL, 10' line length	1" steel carabiner	36C snaphook			
10093358	Workman PFL, 10' line length	Back D connector	36C snaphook			

# Workman **Web** PFL Lifeline Replacement Kits Ordering Information

PART NO.	Lifeline	Description
10097399	Web	Replacement 12-ft lifeline with LI snaphook
10093812	Web	Replacement 12-ft lifeline with swivel carabiner
10093811	Web	Replacement 12-ft lifeline with 1" aluminum carabiner
10093800	Web	Replacement 12-ft lifeline with 1" steel carabiner
10093815	Web	Replacement 12-ft lifeline with LC snaphook
10093797	Web	Replacement 12-ft lifeline with 36C snaphook
10093798	Web	Replacement 12-ft lifeline with 36CSN swivel snaphook

PART NO.	Lifeline	Description
10093819	Web	Replacement 10-ft lifeline with LI snaphook
10093822	Web	Replacement 10-ft lifeline with swivel carabiner
10093821	Web	Replacement 10-ft lifeline with 1" aluminum carabiner
10093820	Web	Replacement 10-ft lifeline with 1" steel carabiner
10093825	Web	Replacement 10-ft lifeline with LC snaphook
10093817	Web	Replacement 10-ft lifeline with 36C snaphook
10093818	Web	Replacement 10-ft lifeline with 36CSN swivel snaphook

7

## Workman Cable PFL Ordering Information

WORKMAN PFL-	— CABLE VERSION					
					Standards	
PART NO.	Description	PFL Connection	Lifeline Connection	CSA Z259.2.2	ANSI Z359.14-2012	OSHA
10104708	Workman PFL, 12' line length	None	LI snaphook			
10104709	Workman PFL, 12' line length	None	LC snaphook			
10104710	Workman PFL, 12' line length	1" steel carabiner	LC snaphook			
10104791	Workman PFL, 11'line length	Back D connector	AL64 snaphook			
10104792	Workman PFL, 12' line length	Back D connector	LC snaphook			
10104793	Workman PFL, 12' line length	1" steel carabiner	36C snaphook			
10104794	Workman PFL, 12' line length	None	36C snaphook			
10104795	Workman PFL, 10' line length	None	AL36C snaphook			
10104796	Workman PFL, 10' line length	None	36C snaphook			
10104797	Workman PFL, 10' line length	1" steel carabiner	36C snaphook			
10104798	Workman PFL, 10'line length	Back D connector	36C snaphook			













Patent-pending ARCA™ Harness Connection

- Intuitive design allows for fast and easy connection to harness back D-ring.
- Locking cams move in opposite directions to prevent accidental disengagement.
- Cam guards help to prevent unintentional contact with the cams.
- Dual cams provide redundancy to increase security and safety.

#### Workman Twin-Leg Personal Fall Limiter (PFL) Ordering Information

				Standards	
PART NO.	Description	Lifeline Connection	CSA Z259.2.2 - Type 1	ANSI Z359.14	OSHA
10118937	Workman Twin Leg PFL, 6' line length	36CL snaphook			
10120050	Workman Twin Leg PFL, 6' line length	AL36CL snaphook			
10129903	Workman Twin Leg PFL, 6' line length	LC snaphook			
10120052	Workman Twin Leg PFL, 6' line length	36C snaphook			
10125271	Workman Twin Leg Tie-Back PFL, 6' line length	FP5K snaphook			
10125272	Workman Twin Leg Tie-Back PFL, 7.5' line length	FP5K snaphook			
10122373	Optional lockout hardware	_	_	_	_

## Workman Personal Fall Limiter (PFL) Assemble-To-Order Matrix

Approvals		Line Length	PFL Connector	Lifeline Connector	Field-Replaceable Line
C CSA & OSHA	06	6' web	0 None	0 LI snaphook	N No
A ANSI Z359.1 & OSHA	07	7' web	1 Back D-ring connector	1 Swivel carabiner	Y Yes
O OSHA & ANSI A10.32	08	8' web	2 1" aluminum carabiner	2 1" aluminum carabiner	
E EN360: 2002	09	9' web	3 1" steel carabiner	3 1" steel carabiner	
	10	10' web	4 2" aluminum carabiner	5 AL64 snaphook	
	11	11' web	5 2" steel carabiner	6 LC snaphook	
	12	12' web	6 36CL snaphook	8 36C snaphook	
	07G	7' cable		9 36CSN snaphook	
	08G	8' cable		A Triple lock carabiner	
	09G	9' cable		B 36CS snaphook with load indicator	
	10G	10' cable		D 36CL snaphook	
	11G	11' cable			
	12G	12' cable			

A-PFL

- Replaceable lifeline feature not available on Workman PFLs with cable lifeline.
  Workman PFLs ordered using the ATO matrix are not returnable.
- · Large snaphooks (AL64 and 36CL) available with back D-ring connector on PFL connector only

#### **Snaphooks**



36C Snaphook



36CS Snaphook (swivel with load indicator)



36CSN Snaphook (swivel without load indicator)




LI Snaphook



LC Snaphook



36CL Snaphook



AL36CL Snaphook



GL3100 Snaphook



AL64 Snaphook



FP5K Snaphook

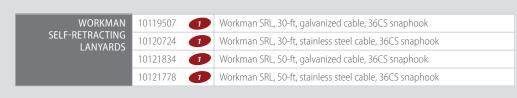
9

QUANTITY

#### Workman Self-Retracting Lanyard (SRL)

With lightweight design, durable thermoplastic housing and impact-absorbing bumpers, the Workman SRL is not only well accepted by users, but also provides years of dependable service.

- RFID-enabled product for simplified product tracking and inspection
- 400-lb working capacity for increased versatility
- Integral, ergonomic carrying handle for easier transport and installation
- Available with galvanized or stainless steel lifeline to fit your varied applications
- Swivel snaphook with load indicator at lifeline end greatly limits twisting of cable; also alerts users that the Workman SRL has been involved in a fall
- Available in 30-ft and 50-ft lengths to provide the mobility you need
- Certification to ANSI Z359.14-2012 and CSA Z259.2.2 for compliance and peace of mind
- Meets all OSHA requirements



#### **Workman Tripod and Workman Confined Space Entry Kits**

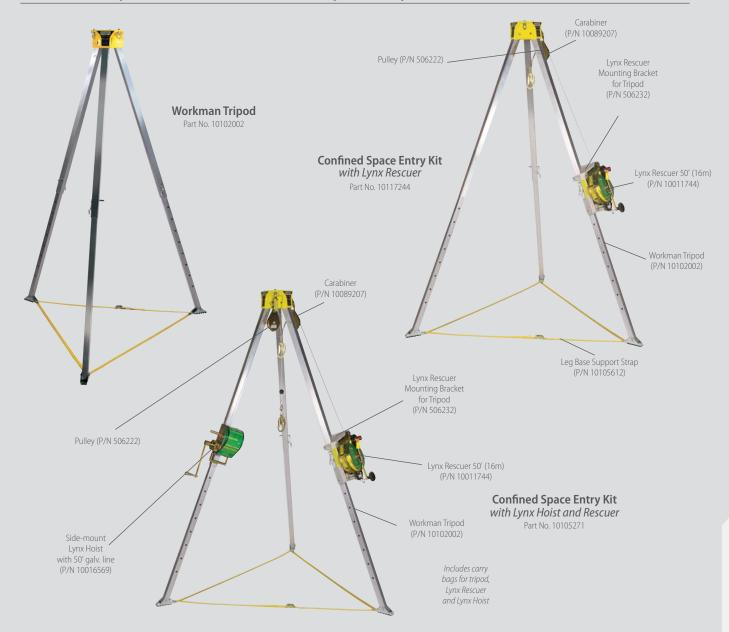
#### Ordering Information

WORKMAN TRIPOD	10102002 2	Workman Tripod
CONFINED SPACE	10125297	Confined Space Entry Kit with Lynx Hoist and Dynevac II Rescuer, 50'
ENTRY KITS	10125298	Confined Space Entry Kit with Dynevac II Rescuer, 95'
VEWE	10105271 2	Confined Space Entry Kit with Lynx Hoist and Lynx Rescuer, 50'
MILL	10115109	Confined Space Entry Kit with Lynx Hoist and Lynx Rescuer, CSA version, 50'
	10117244	Confined Space Entry Kit with Lynx Rescuer, 50'
	10115110	Confined Space Entry Kit with Lynx Rescuer, CSA version, 50'
REPLACEMENT PARTS	10105612	Leg base support strap
AND ACCESSORIES	10089207	Carabiner
	506222	Pulley
	10011744	Lynx Rescuer, 50'
	10013077	Replacement key for Lynx Rescuer
	10016569	Side-Mount Lynx Hoist, 50'
	506232	Lynx Rescuer mounting bracket
	10105656	Tripod duffel bag
	507151	Hoist/Rescuer carrying bag





#### Workman® Tripod and Workman Confined Space Entry Kits




MSA Tripods make confined space entry with vertical descent easy. The Workman Tripod features an internal leg-locking mechanism, a maximum height indicator on the tripod legs, cut-resistant leg pin retention chains, recessed product labels, a reduced weight and an integral carrying strap. The Workman Tripod can be set up and dismantled without the use of tools.

- Automatic hinge lock legs with incremental adjustment
- Skid-resistant feet

Complete confined space entry kits are ideal for for multiple confined space applications. They feature three tripod kits and two folding davit kits with a single part number for simplified ordering.

- Enable non-entry rescue of a confined space entrant
- Provide great portability
- Allow lifting and lowering of materials and personnel via the hoist while retaining the ability to use an SRL



# The MSA Fall Protection Promise

MSA promises to replace any MSA harness and/or textile lanyard FREE of charge if a user falls while properly using our product. If the fall occurs while using an MSA mechanical device, we will re-certify the device FREE of charge.

MSA believes that it is important to provide high quality products and recognize safe work practices.

Products should be returned with a signed copy of the accident report to:

MSA

Attn: Fall Protection Product Line Manager 1100 Cranberry Woods Drive Cranberry Township, PA 16066-5204

# Need it **NOW? Call MSA!**

Need it NOW! is our fall protection delivery program that's designed to get you the products you need, when you need them — NOW!

Two tiers of priority shipping are offered under the **Need it NOW!** delivery program:

- Tier I includes MSA's most popular products. Tier I delivery offers same day or next-day shipping.
- Tier II delivery offers shipping within 5 days. Products included in this program are identified by the following symbols:

Symbols with a 1 denote Tier I product status



Symbols with a 2 denote Tier II product status



- Black symbols denote that the maximum order quantity for priority shipping is 100 units 1
- Red symbols denote that the maximum order quantity for

Visit our website at www.MSAsafety.com to view complete program terms and conditions.



Note: This bulletin contains only a general description of the products shown. While uses and performance capabilities are described, under no circumstances shall the products be used by untrained or unqualified individuals and not until the product instructions including any warnings or cautions provided have been thoroughly read and understood. Only they contain the complete and detailed information concerning proper use and care of these products.

MSA Corporate Center

1000 Cranberry Woods Drive Cranberry Township, PA 16066 USA 724-776-8600 www.MSAsafety.com

**U.S. Customer Service Center** 

Phone 1-800-MSA-2222 1-800-967-0398

MSA Canada Phone

1-800-MSA-2222 1-800-967-0398

MSA Mexico

Fax

Phone 01 800 672 7222 52-44 2227 3943 Fax

**MSA International** 

724-776-8626 Phone Toll Free 1-800-672-7777

